

ECONOMIC SIGNIFICANCE OF RECREATIONAL BOATING IN

THE UNITED STATES



TOTAL ANNUAL **ECONOMIC IMPACT**

\$121.5 BILLION

Number of Recreational Boats*	12,182,157
Recreational Boating Industry Businesses	34,833
Total Jobs	963,818
Annual Recreational Boating-Related Spending	\$51.4 BILLION

RECREATIONAL BOATS IN THE USA

TOTAL BOATS*	12,182,157
REGISTERED BOATS	12,182,157
Power boats	9,926,221
PWCs	1,268,624
Sailboats	249,803
Other Boats	737,509
HOUSEHOLDS PER BOAT	9.4







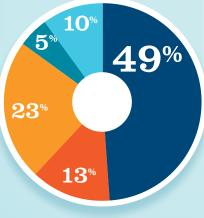




RECREATIONAL BOATING **CREATES JOBS IN THE USA**

OTAL BOATING JOBS	338,526
Boat Building	32,485
Motor / Engine Mfgr.	17,880
Accessory / Supplies Mfgr.	78,472
Dealers / Wholesalers	45,351
Boat Services	164,338

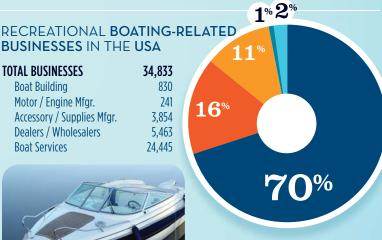




- BOAT BUILDING
- ACC./SUPPLIES MFGR.
- DIRS/WHOLESALERS BOAT SERVICES MOTOR/ENG. MFGR.

BUSINESSES IN THE USA TOTAL BUSINESSES 34.833 **Boat Building** 830 Motor / Engine Mfgr. 241 Accessory / Supplies Mfgr. 3,854 Dealers / Wholesalers 5,463 **Boat Services** 24,445





- BOAT BUILDING

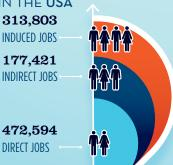
 - MOTOR/ENG. MFGR.
- DIRS/WHOIFSAIFRS **BOAT SERVICES**

ACC./SUPPLIES MFGR.

ESTIMATED JOBS IMPACT OF RECREATIONAL BOATING-RELATED SPENDING IN THE USA

EST. TOTAL JOBS	963,818
EST. TOTAL LABOR INCOME	\$39.9
Est. Direct Income	\$16.3
Est. Indirect Income	\$9.9
Est. Induced Income	\$13.7

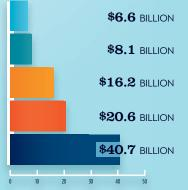




RECREATIONAL BOATING **INDUSTRY SALES IN THE USA**

Boat Building Motor / Engine Mfgr. Accessory / Supplies Mfgr. TOTAL MFGR. SALES	\$6.6 \$8.1 \$16.2 \$30.9
Dealers / Wholesalers	\$20.6
Boat Services	\$40.7
TOTAL RETAIL & SERVICES SALES	\$61.3
DIDC/MILO	FCALEDO

- BOAT BUILDING
- MOTOR/ENG. MFGR.
- DLRS/WHOLESALERS BOAT SERVICES
- ACC./SUPPLIES MFGR.



^{*} Total boats are registered boats as reported by states to the USCG.