

## National Marine Manufacturers Association

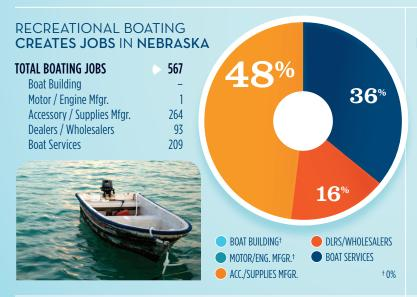
# ECONOMIC SIGNIFICANCE OF RECREATIONAL BOATING IN NEBRASKA

nmma.org



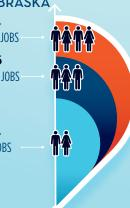
### RECREATIONAL BOATS IN NEBRASKA

> 78,943		
78,943		
61,705		
13,411		
629	POWER BOATS	PWCs
3,198	70%	17
9.2	10	11
ported by states to	the USCG.	
	<b>78,943</b> 61,705 13,411 629 3,198 <b>9.2</b>	<b>78,943</b> 61,705 13,411 629 3,198 <b>POWER BOATS</b> <b>728%</b>



### ESTIMATED JOBS IMPACT OF RECREATIONAL BOATING-RELATED SPENDING IN NEBRASKA

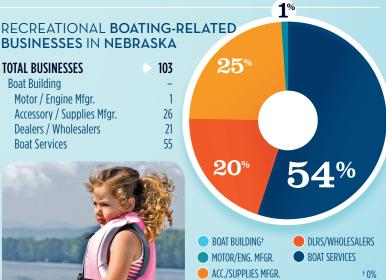
		1,781
EST. TOTAL JOBS	5,467	INDUCED JOBS -
	MILLIONS	1,025
EST. TOTAL LABOR INCOME	\$226.3	
Est. Direct Income	\$90.8	INDIRECT JOBS
Est. Indirect Income	\$57.6	
Est. Induced Income	\$77.9	
		2,661
		DIRECT JOBS



Number of Recreational Boats*	78,943
Recreational Boating Industry Businesses	103
Total Jobs	5,467
Annual Recreational Boating-Related Spending	\$299.5 MILLION







#### RECREATIONAL BOATING INDUSTRY SALES IN NEBRASKA

Boat Building	MILLIONS							<b>\$0</b>	.0	MILL	101	٩
Motor / Engine Mfgr. Accessory / Supplies Mfgr.	\$0.6 \$67.6							<b>\$0</b>	.6	MILL	101	۷
TOTAL MFGR. SALES	\$68.2											
Dealers / Wholesalers	\$43.8						\$	67	.6	MILL	101	1
Boat Services	\$55.4					_						
TOTAL RETAIL & SERVICES SALES	\$99.2						\$	43	.8	MILL	101	4
BOAT BUILDING	ESALERS											
MOTOR/ENG. MFGR. BOAT SERVIC	CES .						\$	55	.4	MILL	101	1
ACC./SUPPLIES MFGR.												
		0	10	20	30	40	50	60	70	80		

Source: NMMA's Center of Knowledge; Recreational Marine Research Center at Michigan State University