

ECONOMIC SIGNIFICANCE OF RECREATIONAL BOATING IN **ALASKA**

SAILBOATS

4%

nmma.org



Number of Recreational Boats*	50,257
Recreational Boating Industry Businesses	369
Total Jobs	5,174
Annual Recreational Boating-Related Spending	\$274.0 MILLION

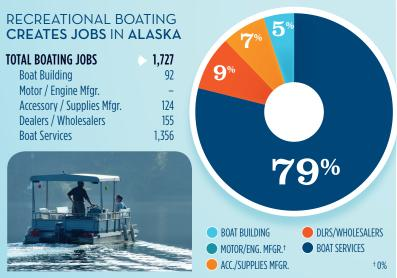
RECREATIONAL BOATS IN ALASKA **TOTAL BOATS*** 50,257 **REGISTERED BOATS** 50,257 Power boats 47,279 **PWCs** 1.936 Sailboats 822 **PWCs POWER BOATS** Other Boats 220

5.2

94%

* Total boats are registered boats as reported by states to the USCG.


HOUSEHOLDS PER BOAT

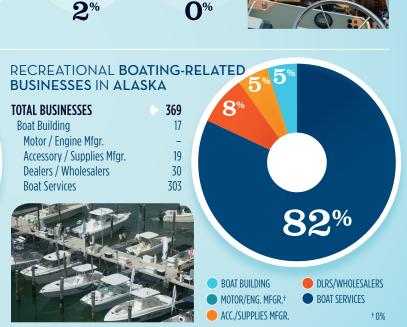


ESTIMATED JOBS IMPACT OF RECREATIONAL BOATING-RELATED SPENDING IN ALASKA

EST. TOTAL JOBS	5,174
EST. TOTAL LABOR INCOME	MILLIONS \$215.3
Est. Direct Income	\$88.2
Est. Indirect Income	\$53.0
Est. Induced Income	\$74.1







OTHER BOATS

RECREATIONAL BOATING INDUSTRY SALES IN ALASKA

Boat Building Motor / Engine Mfgr. Accessory / Supplies Mfgr. TOTAL MFGR. SALES	MILLIONS \$23.7 \$0.0 \$24.8 \$48.5	
Dealers / Wholesalers Boat Services TOTAL RETAIL & SERVICES SALE	\$74.6 \$368.1 S > \$442.6	
 BOAT BUILDING DLRS/W MOTOR/ENG. MFGR. BOAT SI ACC./SUPPLIES MFGR. 	VHOLESALERS	

